SWSOD60301

COLOUR OPTION COLOUR OPTIONS ARE MADE TO ORDER - NO REFUND - NO RETURN -**BISCUIT FINISH**

> MODEL No: SWSOD6030L3 (LEFT HAND DRAIN - RIGHT HAND SEAT MODEL No: SWSOD6030R3

SHOWER BASE WITH SEAT



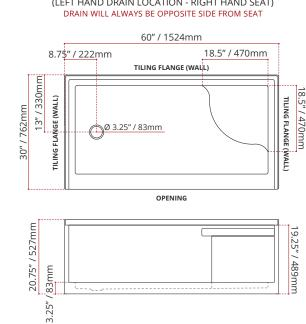
Valley's single threshold, offset drain acrylic shower base with seat is meant to be installed in an alcove setting. This base features a built-in 17" high seat for the utmost comfort. Valley's acrylic shower bases are made at our facility in Mission, BC (Canada) out of high gloss, crack-resistant acrylic. Complies with CSA & IAPMO standards.

DESCRIPTION:

- Single Threshold / Opening
- White finish
- Off-set Drain location

BATH & KITCHEN

- Integral seat
- High gloss / Crack-resistant acrylic
- Made in Canada
- · Complies with CSA & IAPMO standards.



SWSOD6030L1

(LEFT HAND DRAIN LOCATION - RIGHT HAND SEAT)

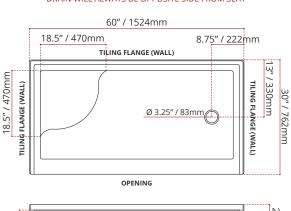
(RIGHT HAND DRAIN - LEFT HAND SEAT)

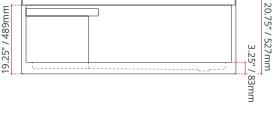
CUSTOMIZE YOUR SHOWER BASE ALL UPCHARGE OPTIONS ARE MADE TO ORDER - NO REFUND - NO RETURN

AVAILABLE CUSTOMIZATION OPTIONS	MODEL No.
TEXTURED BOTTOM	C4
DOUBLE TILING FLANGE	C5
TEXTURED BOTTOM + DOUBLE TILING FLANGE	C45

SHIPPING INFORMATION:

- Lenght: 62" / 1575mm
- Net Weight: 37.5 kg / 83 lbs.
- Width: 34" / 864mm
- Gross Weight: 40 kg / 88.2 lbs.
- Height: 26" / 660mm





INIL

website: www.valleybathandkitchen.com • E-mail: customerservice@valleyacrylic.ca • customer service call Toll Free: 1.877.398.8827 • Fax: +1.604.820.0124

SWSOD6030R1

(RIGHT HAND DRAIN LOCATION - LEFT HAND SEAT) DRAIN WILL ALWAYS BE OPPOSITE SIDE FROM SEAT